MeadowView Condominiums

Big Sky, Montana











Local residents will want to take a look at Phase 2 of the MeadowView Condominiums in the Meadow Village of Big Sky! These functional condominiums are available as either a studio apartment, or as a two-bedroom condo. Both have attached, one-car garages.

Studio condos have a laundry closet, a kitchen and full bathroom, and room for sleeping and living accommodations.

Two-bedroom condos have a living and dining area with a deck, full kitchen, laundry closet and half bath on one level, and have two bedrooms with two full baths on either an upper or lower level.

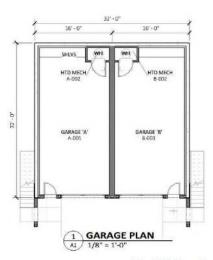
Located on a cul-de-sac and adjacent to the Big Sky Community Park, National Forest Service land and common open space, this property is connected to maintained foot and Nordic ski trails and is close to the post office, the public golf course, the Town Center and Meadow Village, and it is on the free winter shuttle route.

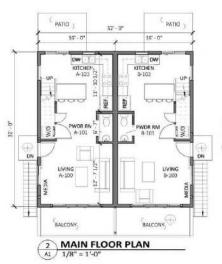
Local, full-time employed buyers will take an 8-hour homebuyer education class, are required to live in the condos year-around, and will need to satisfy income and other qualifying guidelines. More information may be found at www.bigskyhousingtrust.com. The project is eligible for Fannie Mae financing, which may offer buyers a lesser down payment than those offered with traditional loans. Down payment assistance may be available for qualifying buyers, and conditions exist governing future sales.



Uphill 2-Bedroom Duplex Condo

2 bdrm | 2 bath | 1,000 +/- SF







3 SECOND FLOOR PLAN

Uphill Duplex Floorplans

2,916 SF **BUILDING TOTAL**

SQUARE FOOTAGE UNIT 'A' (EXTERIOR F.O.F) MAIN FLOOR (CENTER PARTY WALL)

SECOND FLOOR 489 SF 18 SF MECH/STORAGE 439 SF GARAGE

1,458 SF

TOTAL UNIT 'A'

SQUARE FOOTAGE UNIT 'B' (EXTERIOR F.O.F)

MAIN FLOOR (CENTERLINE OF PARTY WALL)
SECOND FLOOR 512 SF 489 SF 1001

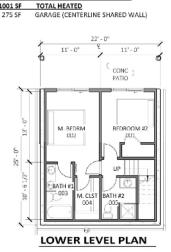
18 SF MECH/STORAGE 439 SF GARAGE 1,458SF TOTAL UNIT 'B'



2 bdrm | 2 bath | 1,001 +/- SF 'UNIT A' SOUARE FOOTAGE (EXT F.O.F) MAIN FLOOR (CENTERLINE SHARED WALL) 456 SF LOWER FLOOR (INT F.O.C.-F.O.C)

Downhill 2-Bedroom Condo





*Plans are preliminary and are subject to change at any time.

Downhill Studio Condo Studio | 1 bath | 352 +/- SF

'UNIT B' SQUARE FOOTAGE (EXTF.O.F) 352 SF APARTMENT 235 GARAGE

COMMON ELEMENT 16 SF HEATED MECH RM 115





For more information about the development and process to purchase, snap this QR code!















Mary Wheeler, Broker GRI, CRS, ABR, SFR M (406) 539-1745 mwheelerbigsky@gmail.com www.bigskypurewest.com



